

1/2-Port RS-232 Secure Device Server

SN3001 / SN3002

1/2-Port RS-232 Secure Device Server with PoE

SN3001P / SN3002P

ATEN Altusen™ SN3000 series Secure Device Servers are external IP-based network devices that securely connect legacy serial RS-232 devices to an Ethernet network to be accessed remotely from a computer located anywhere, allowing you to expand the number of serial ports for any host computer over a network.

The SN3000 series is especially suited for industrial process control applications, given the abundant use of the Supervisory Control and Data Acquisition (SCADA) systems across many industries for collecting data from PLCs, meters, and sensors via serial ports. The SN3000 series bidirectionally translates data between serial and Ethernet formats, and facilitates access to the data from all data collection instruments from local and remote sites through an Ethernet network.

The SN3000 series has a number of useful operation modes. It supports secure TCP server / client, secure serial tunneling server / client, secure Real COM, and console management modes for security-critical applications, such as telecom, access control, and remote site management. Furthermore, its IEEE 802.3af-compliant models can be powered by a PoE PSE device without an additional power supply.

SN3002P



SN3002P Front View



SN3002P Rear View





Features

Serial-to-Ethernet Connectivity

- 1 or 2 RS-232 serial ports for secured serial data over Ethernet transmission
- Secured operation modes Secure Real COM, Secure TCP Server / Client, Secure Serial Tunneling Server / Client, Console Management (SSH), and Console Management Direct (SSH)
- Standard operation modes Real COM, TCP Server / Client, Serial Tunneling Server / Client, UDP, Console Management (Telnet), and Console Management Direct (Telnet)
- Real COM, Real TTY, and Fixed TTY drivers for Windows, Linux, and UNIX
- Convenient console management access via Java viewer (SSH/Telnet) or third-party clients such as PuTTY
- Easy console port access via Java viewer and Sun Solaris ready ("break-safe")
- Multiple users can simultaneously access the same port up to 16 connections per port

Hardware

- Redundant power input (power jack and terminal block) for fail-safe power
- IEEE 802.3af-compliant PoE power device equipment (SN3001P, SN3002P)
- Surge protection for serial, Ethernet, and power
- DIN-rail mounting, wall mounting, rack mounting, and desktop installation available
- Supports baud rates of 110, 134, 150, 300, 600, 1200, 1800, 2400, 4800, 7200, 9600, 19200, 38400, 57600, 115200, 230.4k, 460.8k, 921.6k bps

Security

- Supports secured login from browsers with TLS 1.2 data encryption and RSA 2048-bit certificates
- Configurable user permissions for port access and control
- Local and remote authentication and login
- Third-party authentication (e.g. RADIUS)
- IP address filter for security protection

System Management

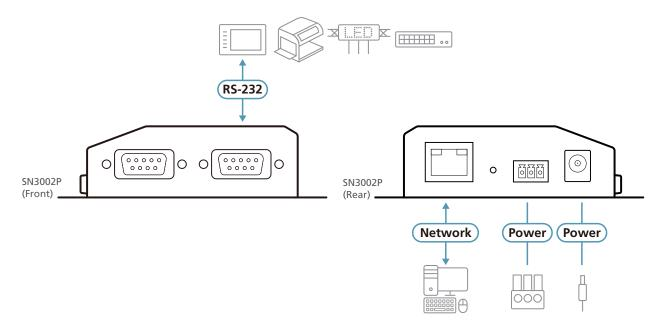
- Browser access with an intuitive GUI design
- Web-based guick setup wizard for fast configuration
- Terminal-based access with a menu-driven UI via Telnet / SSH
- Online / Offline detection of connected serial devices (including terminal blocks) automatically sending event notifications when the devices are offline (e.g. power failure) for device status monitoring
- System event logs will be saved to an internal memory or Syslog server
- Port logs will be saved to an internal memory or Syslog server
- SNMP agent (v1/v2c)
- Event notification supports notification of SMTP email and SNMP Trap (v1/v2c)
- Backup / Restore system configuration and upgradeable firmware
- 64 Kb port buffer prevents data loss when the network is down
- NTP for time server synchronization
- Multi-language web-based GUI

Highlights

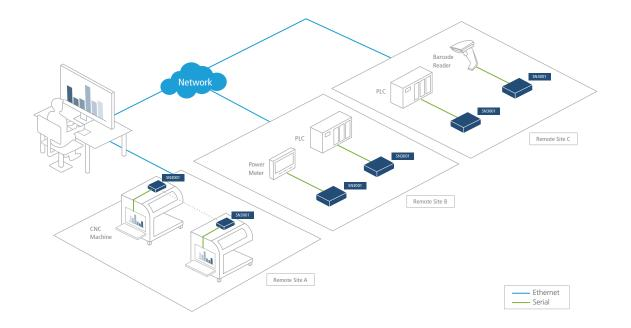
Serial-to-Ethernet Connectivity	The SN3000 series makes serial devices network-ready in an instant and can be deployed in a wide range of commercial applications and industrial process automation environments that require serial device connectivity, including industrial control, data acquisition, device management, environment monitoring, sensor monitoring, remote site management, and more.
Versatile Operation Modes	To meet a broad range of application requirements, the SN3000 series offers a wide range of secure operation modes, including Secure Real COM, Secure TCP Server / Client, Secure Serial Tunneling Server / Client, Console Management (SSH), and Console Management Direct (SSH), as well as standard operation modes, including Real COM, TCP Server / Client, Serial Tunneling Server / Client, UDP, Console Management (Telnet), and Console Management Direct (Telnet). SN3000 series assures that all serial data are securely transmitted over both private and public networks.



Secure Data Transmission	In addition to transmitting serial data securely with secure operation modes, the SN3000 series can be managed via secure browser access (HTTPS) and secure console access (SSH). Moreover, IP address filtering can prevent malicious attacks for extra security protection.	
Centralized Authentication and Authorization	In addition to internal user authentication, SN3000 devices are equipped with external user authentication methods to support third-party centralized authentication servers. Furthermore, SN3000 devices support port specific access rights. The administrator may set different port access rights to different users on a port-by-port basis.	
Intuitive Management	The SN3000 series is straightforward and easy to set up and use. Browser access is supported via an intuitive GUI that facilitates a quick setup and control of the devices in a few easy steps. A web-based quick setup wizard is provided for fast configuration, while terminal-based access with a menu-driven UI via Telnet/SSH is also available.	

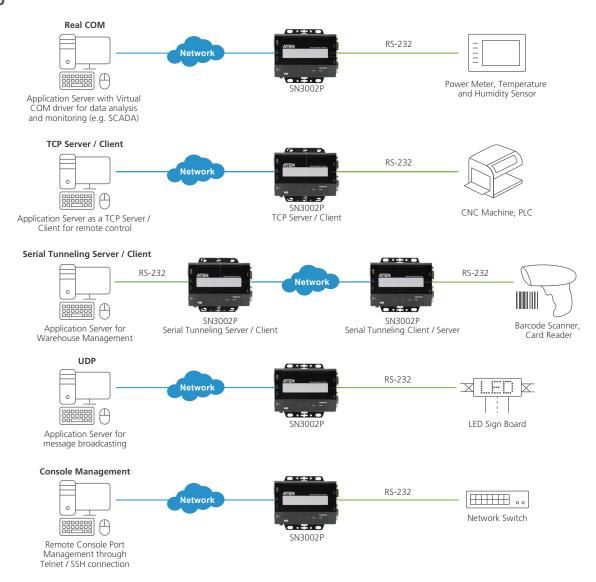


Application





Setup



Included Accessories

Item	SN3001	SN3002	SN3001P	SN3002P
Power Adapter	•	•	N/A	N/A
DC Terminal Connector	•	•	•	•
Foot Pad Set (4 pcs)	•	•	•	•
DIN Rail Mount Kit	•	•	•	•

Optional Accessories

Item	Description
2X-051G	DIN-Rail Mount Kit
VE-RMK1U	1U Extender Rack Mount Kit
Power Adapter	9 V DC, 100 – 240 V AC, 50 – 60 Hz, 0 – 40 °C operating temperature

Please contact your local dealer for the purchase.

DIN Rail Mount Kit Installation Diagram

Perpendicular Installation









Specifications

	SN3001	SN3002	SN3001P	SN3002P			
Connectors							
Serial	1 x DB-9 Male	2 x DB-9 Male	1 x DB-9 Male	2 x DB-9 Male			
Network		1 x RJ-45 Female					
Power	1 x DC Jack; 1 x 3	-pole Terminal Block E, IEEE 802.3af)					
LEDs							
Power		1 (Green)					
Status		1 (Yellow Green / Red)					
10/100 Mbps		2 (Greer	n / Orange)				
Ports	1 (Green / Orange)	2 (Green / Orange)	1 (Green / Orange)	2 (Green / Orange)			
Input Voltage		ck: 9 V DC ock: 9-48 V DC	Terminal Block: 9-4	C (Optional Power Adapter) : 9-48 V DC; PoE: 48 V DC			
Power Consumption	DC 9 V: 0.634 W: 3 BTU DC 48 V: 0.804 W: 4 BTU		DC 9 V: 0.805 W: 4 BTU DC 48 V: 0.975 W: 5 BTU POE: 1.22 W: 6 BTU				
Interfaces							
Serial		RS-232: TxD, RxD, RTS, CTS, DTR, DSR, DCD, GND Baud Rate: 110, 134, 150, 300, 600, 1200, 1800, 2400, 4800, 7200, 9600, 19200, 38400, 57600, 115200 230400, 460800, 921600 bps Data Bits: 5, 6, 7, 8 Parity: None, Even, Odd, Space, Mark Stop Bits: 1, 1.5, 2 Flow Control: RTS / CTS, DTR / DSR, XON / XOFF					
Network	1	ction					
Compliance	EMC: EN 55032 / 35 EMI: CISPR 32, FCC Part 15B Class A EMS: IEC 61000-4-2 ESD: Contact: 4 kV; Air: 8 kV IEC 61000-4-3 RS: 80 MHz to 1 GHz: 3 V/m IEC 61000-4-4 EFT: Power: 1 kV; Signal: 0.5 kV IEC 61000-4-5 Surge: Power: 2 kV (Power Adapter), 1kV (Terminal Block); Signal: 1 kV IEC 61000-4-6 CS: 150 kHz to 10 MHz: 3 V/m; 10 kHz to 30 MHz: 3 to 1 V/m; 30 kHz to 80 MHz: 1 V/m IEC 61000-4-8 PFMF IEC 61000-4-11 DIPS RoHS						
Environmental							
Operating Temperature	0 – 60°C						
Storage Temperature		-40 − 75°C					
Humidity		5 – 95% RH,	Non-condensing				
Physical Properties							
Housing		Metal					
Weight	0.20 kg	0.21 kg	0.21 kg	0.22 kg			
Dimensions (L x W x H)		9.80 x 11.70 x 2.60 cm					
Installation	Desktop, \	Desktop, Wall Mounting, Din-Rail Mounting, Rack Mounting (with VE-RMK1U)* *Rack mounting kit (VE-RMK1U) is sold separately.					

3F., No.125, Sec. 2, Datung Rd., Sijhih District., New Taipei City 221, Taiwan Phone: 886-2-8692-6789 Fax: 886-2-8692-6767 www.aten.com E-mail: marketing@aten.com



© Copyright 2021 ATEN® International Co. Ltd. ATEN and the ATEN logo are registered trademarks of ATEN International Co., Ltd. All rights reserved. All other trademarks are the property of their respective owners.

